CS688/WST665: Web-Scale Image Retrieval Descriptors

Sung-Eui Yoon (윤성의)

Course URL: http://sglab.kaist.ac.kr/~sungeui/IR



Announcements

- 17 students take the course
- Presentations
 - One presentation for each person: 25min talk and 12min for its Q&A
 - Deeper understanding on a paper is required; go over its related papers carefully
 - Paper/its presentation date selection: Oct-16
- Projects
 - Only 2 or more are allowed; clear role for each student!
 - Final presentation: Dec. 11 & 13
 - Mid-term review: Nov. 13 & 15
 - Team formation: Oct 16



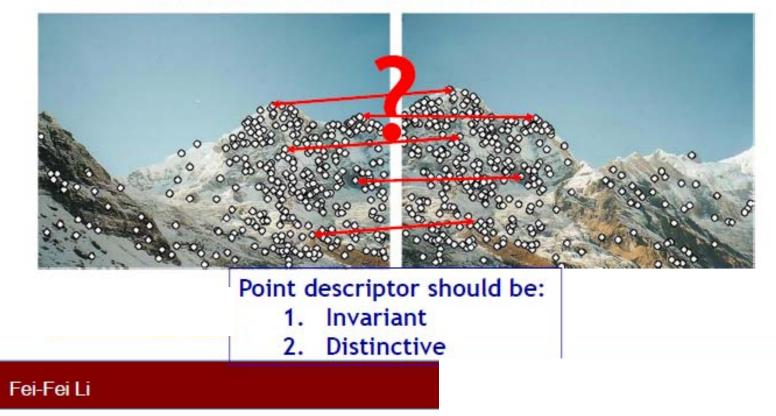
What we will learn today

- Local descriptors
 - SIFT
 - An assortment of other descriptors
 - Applications

Local Descriptors

- We know how to detect points
- Next question:

How to *describe* them for matching?




Rotation Invariant Descriptors

- Find local orientation
 - Dominant direction of gradient for the image patch



- Rotate patch according to this angle
 - This puts the patches into a canonical orientation.

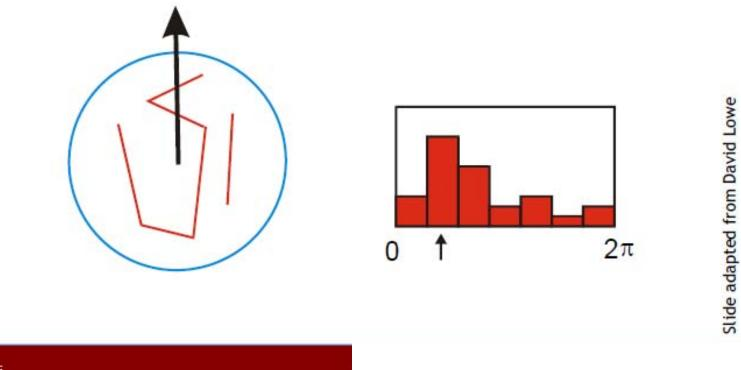


Slide credit: Svetlana Lazebnik, Matthew Brown

Orientation Normalization: Computation


[Lowe, SIFT, 1999]

- Compute orientation histogram
- Select dominant orientation
- Normalize: rotate to fixed orientation



The Need for Invariance





- Up to now, we had invariance to
 - Translation
 - Scale
 - Rotation
- Not sufficient to match regions under viewpoint changes
 - For this, we need also affine adaptation



Affine Transformation

Matrix representation

• Less general types than perspective transformation

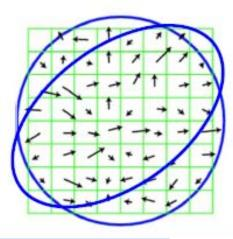
$$\begin{bmatrix} \vec{y} \\ 1 \end{bmatrix} = \begin{bmatrix} A & \vec{b} \\ 0, \dots, 0 & 1 \end{bmatrix} \begin{bmatrix} \vec{x} \\ 1 \end{bmatrix}$$

- Geometric interpretation
 - Rotation + scaling
 - Shearing




Affine Adaptation

- Problem:
 - Determine the characteristic shape of the region.
 - Assumption: shape can be described by "local affine frame".
- Solution: iterative approach
 - Use a circular window to compute second moment matrix.
 - Compute eigenvectors to adapt the circle to an ellipse.
 - Recompute second moment matrix using new window and iterate...




Iterative Affine Adaptation



- 1. Detect keypoints, e.g. multi-scale Harris
- 2. Automatically select the scales
- 3. Adapt affine shape based on second order moment matrix
- 4. Refine point location

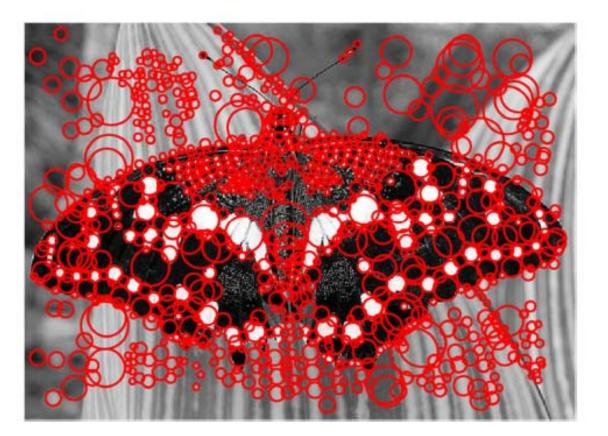
K. Mikolajczyk and C. Schmid, Scale and affine invariant interest point detectors, UCV 60(1):63-86, 2004.

Affine Normalization/Deskewing




- Steps
 - Rotate the ellipse's main axis to horizontal
 - Scale the x axis, such that it forms a circle

Affine Adaptation Example



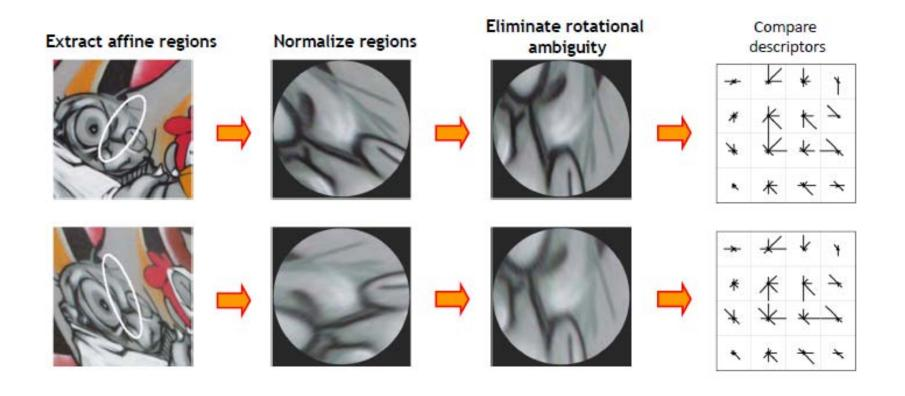
Scale-invariant regions (blobs)

Affine Adaptation Example



Affine-adapted blobs

Summary: Affine-Inv. Feature Extraction

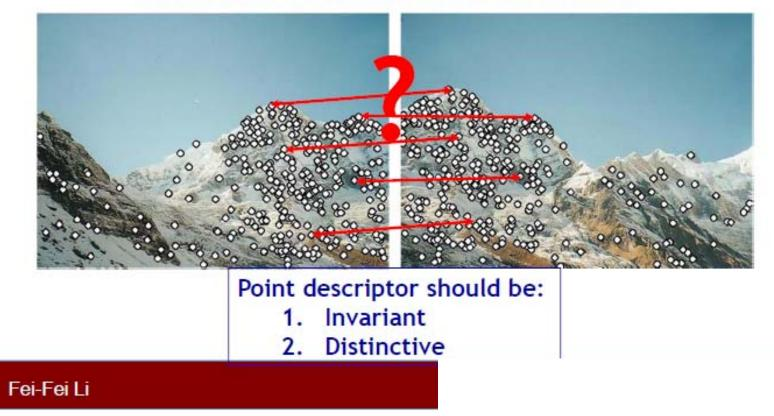


Slide credit: Svetlana Lazebnik

Local Descriptors

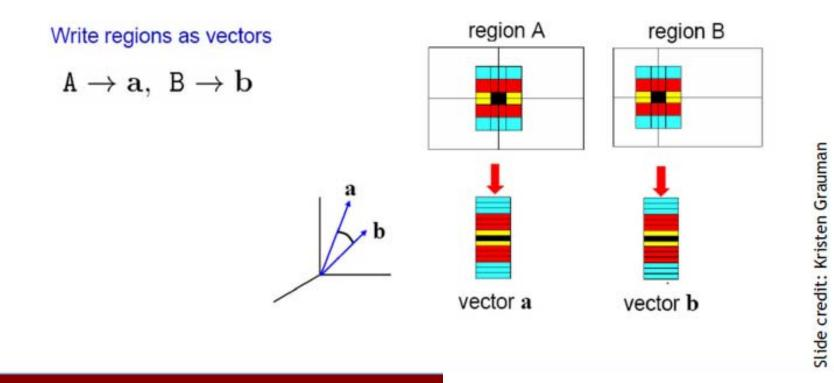
- We know how to detect points
- Next question:

How to *describe* them for matching?



Local Descriptors

- Simplest descriptor: list of intensities within a patch.
- What is this going to be invariant to?

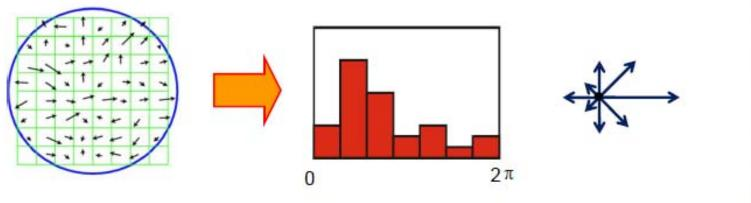


Feature Descriptors

- Disadvantage of patches as descriptors:
 - Small shifts can affect matching score a lot



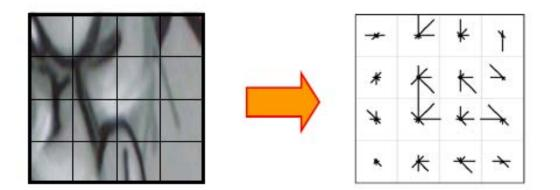
Solution: histograms



Slide credit: Svetlana Lazebnik

Feature Descriptors: SIFT

- Scale Invariant Feature Transform
- Descriptor computation:
 - Divide patch into 4x4 sub-patches: 16 cells
 - Compute histogram of gradient orientations (8 reference angles) for all pixels inside each sub-patch
 - Resulting descriptor: 4x4x8 = 128 dimensions



David G. Lowe. "Distinctive image features from scale-invariant keypoints." IJCV 60 (2), pp. 91-110, 2004.

Overview: SIFT

- Extraordinarily robust matching technique
 - Can handle changes in viewpoint up to ~60 deg. out-of-plane rotation
 - Can handle significant changes in illumination
 - · Sometimes even day vs. night (below)
 - Fast and efficient—can run in real time
 - Lots of code available
 - http://people.csail.mit.edu/albert/ladypack/wiki/index.php/Known implementations of SIFT




Slide credit: Steve Seitz

Working with SIFT Descriptors

- One image yields:
 - n 128-dimensional descriptors: each one is a histogram of the gradient orientations within a patch
 - [n x 128 matrix]
 - n scale parameters specifying the size of each patch
 - [n x 1 vector]
 - n orientation parameters specifying the angle of the patch
 - [n x 1 vector]
 - n 2D points giving positions of the patches
 - [n x 2 matrix]



Local Descriptors: SURF



Fast approximation of SIFT idea

Efficient computation by 2D box filters & integral images ⇒ 6 times faster than SIFT Equivalent quality for object identification

http://www.vision.ee.ethz.ch/~surf

GPU implementation available

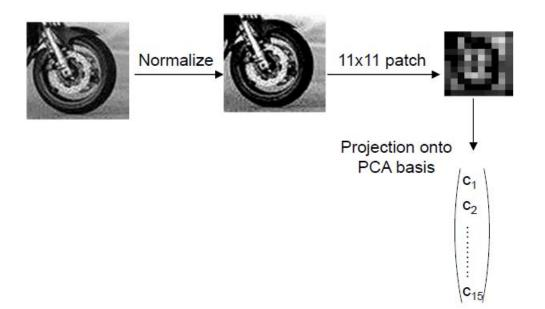
Feature extraction @ 100Hz (detector + descriptor, 640×480 img) http://homes.esat.kuleuven.be/~ncorneli/gpusurf/

[Bay, ECCV'06], [Cornelis, CVGPU'08]

http://www.vision.ee.ethz.ch/~surf

Other Descriptors

Gray-scale intensity



GISTMany others



Applications of Local Invariant Features

- Wide baseline stereo
- Motion tracking
- Panoramas
- Mobile robot navigation
- 3D reconstruction
- Recognition
 - Specific objects
 - Textures
 - Categories

...

Slide credit: Kristen Grauman

Wide-Baseline Stereo



Image from T. Tuytelaars ECCV 2006 tutorial

Automatic Mosaicing







[Brown & Lowe, ICCV'03]

Panorama Stitching













(a) Matier data set (7 images)



iPhone version available



(b) Matier final stitch

[Brown, Szeliski, and Winder, 2005]

http://www.cs.ubc.ca/~mbrown/autostitch/autostitch.html

Recognition of Specific Objects, Scenes



Schmid and Mohr 1997



Sivic and Zisserman, 2003



Rothganger et al. 2003




Lowe 2002

Value of Local Features

- Advantages
 - Critical to find distinctive and repeatable local regions for multi-view matching.
 - Complexity reduction via selection of distinctive points.
 - Describe images, objects, parts without requiring segmentation; robustness to clutter & occlusion.
 - Robustness: similar descriptors in spite of moderate view changes, noise, blur, etc.
- How can we use local features for such applications? matching and recognition

Alignment Problem

Fit different images into one canonical image







Alignment Problem

Many different approaches exist

- Simple fitting procedure in the linear least square sense
 - Approximates viewpoint changes for roughly planar objects and roughly orthographic cameras
 - Can be used to initialize fitting for more complex models
- We do not discuss this issue here
 - Will be discussed in a computer vision course



Time for a Demo...



Automatic panorama stitching


Matthew Brown:

http://cvlab.epfl.ch/~brown/autostitch/autostitch.html

References and Further Reading

•More details on the alignment problem can be found in:

- R. Hartley, A. Zisserman Multiple View Geometry in Computer Vision 2nd Ed., Cambridge Univ. Press, 2004
- Details about the DoG detector and the SIFT descriptor can be found in
 - D. Lowe, <u>Distinctive image features</u> from scale-invariant keypoints, *IJCV* 60(2), pp. 91-110, 2004



Try the available local feature detectors and descriptors

http://www.robots.ox.ac.uk/~vgg/research/affine/detectors.html#binaries

What we have learned today

- Local descriptor
 - SIFT
 - An assortment of other descriptors
 - Applications

Next Time...

- Object recognition
- Bag-of-Words (BoW) models



PA1

- Objective
 - Understand how to extract SIFT features and to use related libraries



- Deadline
 - Oct-2(Tue.) (before 11:59pm)



Homework for Every Class

- Go over the next lecture slides
- Come up with one question on what we have discussed today
 - 0 for no questions
 - 2 for typical questions
 - 3 for questions with thoughts
 - 4 for questions that surprised me

